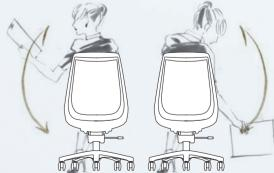
## joyten Licensed by ITOKI





## For comfort that can't be beaten

We see the chair as more than an item of furniture. It's something that you simply can't do without in the office. And that's why we're proud to say that we've come up with a chair that is not only ultra comfortable but also stylish enough to go with any office interior.



#### Fit & Free

The curvature of the seat provides strong support from the waist up while the curved backrest provides a soft hold for your back. The backrest narrows at the top, which brings extra freedom of movement for the shoulders and arms while holding the waist firmly in place. It's these exceptional features that provide a super smooth office workflow.

# A joy to sit in with style to spare

The joyten NB can be customized to fit individual needs, like having a simple, eye-catching cantilever that's perfect for the meeting room or an extra high back or armrest that fits a particular job type. You can even select the material and color for the chair back to ensure the best match for the atmosphere of your office. The diverse range on offer means you're spoiled for choice when it comes to furnishing your workspace.



#### 2 Locking Mechanism with Auto tension





#### 1. Seat height adjustment

The height of the seat can easily be adjusted with a lever.

#### 2. Reclining adjustment

The reclining angle can be set at two stages with a lever.

#### 1 Locking Mechanism





#### 1. Seat height adjustment

The height of the seat can easily be adjusted with a lever.

#### 2. Reclining adjustment

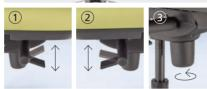
By releasing a reclining stopper, users can recline the seat freely to the designated angle. (The reclining angle cannot be fixed.)

#### 3. Reclining intensity adjustment

Reclining intensity can easily be adjusted by turning a knob.

#### 5 Locking Mechanism





#### 1. Seat height adjustment

The height of the seat can easily be adjusted with a lever.

#### 2. Reclining adjustment

The reclining angle can be set at five stages by turning a knob.

#### 3. Reclining intensity adjustment

Reclining intensity can easily be adjusted by turning a knob.





#### 3D adjustable armrest

The armrests can be moved forwards and backwards in addition to up and down for the ultimate in personal comfort.



#### 2D adjustable armrest

Armrests can be moved up and down and the height can be adjusted for the ultimate in personal comfort.



#### Fixed armrest

This stylish fixed armrest provides exceptional support for users.





#### Head support unit

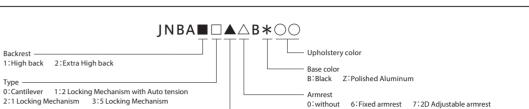
The extra high back type includes a head support that can be moved up and down and to different angles to ensure exceptionally stable support for the head.



### A range of choices to match your environment and your style



#### Symbols



WN

#### **Upholstery Color**

Border mesh


#### Plain mesh WK WR WL Back

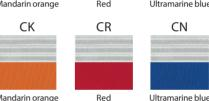
2:1 Locking Mechanism 3:5 Locking Mechanism

1:High back 2:Extra High back

Lumbar — 1:with





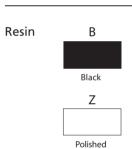




#### Body / Frame **Armrest Color**



#### **Base Color**



#### Size

	2 Locking Mechanism with Auto tension	1 Locking Mechanism	5 Locking Mechanism	Cantilever
3D ADJUSTABLE ARMREST	50mm range sliding 450 450 450 450 450 450 450 450 450 450	50mm range skiding 50mm range skiding 450 640 640 650 For Bit B 690 for Bit B	50mm range sliding 50mm range sliding 445 445 445 645 for HB. 660 for EXHB	50mm range skiding 510 58 450 635
2D ADJUSTABLE ARMREST	660 660 450 660 660 660 660 660 660 660 660 660 6	070 for HB 690 for EXHB	01: 03: 03: 03: 03: 03: 03: 03: 03: 03: 03	660
FIXED ARMREST	620 918 95 95 95 95 95 95 95 95 95 95 95 95 95	650 0 10 10 10 10 10 10 10 10 10 10 10 10	620 0801 080 445 829 857 867 865 07 BB 865 07	635 635